



Read On Nottingham summer activity pack

Visit your local library to choose your next summer read and join the Summer **Reading Challenge**

Take a book out and about with you this summer!

Reading for 10 minutes a day will make you happy and help vou learn

Solve our summer wordsearch

s

U

Ν s R

G

L

Α

s Α U Ε L С

s

Ε

s

Μ Ι S В Ι А L

L

G

Ι

ĸ

Ν

s

I В Ι S Μ

U L Α т т

Ν

Ι L

Т н С

S

L

S

IY

С s

ME

Ι Μ

U

U

Μ s

н s

Ν С κ

Ε

R

н

Ε Α

s R

G

Μ

Α в 0 Ν

Υ Α

Ε

W

Ε

н

Ι

А

R



Ε

s

SUMMER SUNGLASSES SUNSHINE SWIMMING L___Y 🧹 Can you find

this secret summer word?

I AIA S ΗE M Ρ s Ι Μ R С s С Ν R Μ С Ν Ι Α Α Ν С Ε Μ Ρ

Ι

Ε

С н в Α L

R D Α 0 Ε G U

s

s В 0 0

Α

Ε 0 Ε С н

М L Ε

L U W Α

s

С

Ι Ε L L

Ι R L С

L s

S S Μ Ε

Ι

s

В L s 0

м L Α

м 0 Α

Υ

s Ε

κ

Y L

s

s

D

Ι

н

L

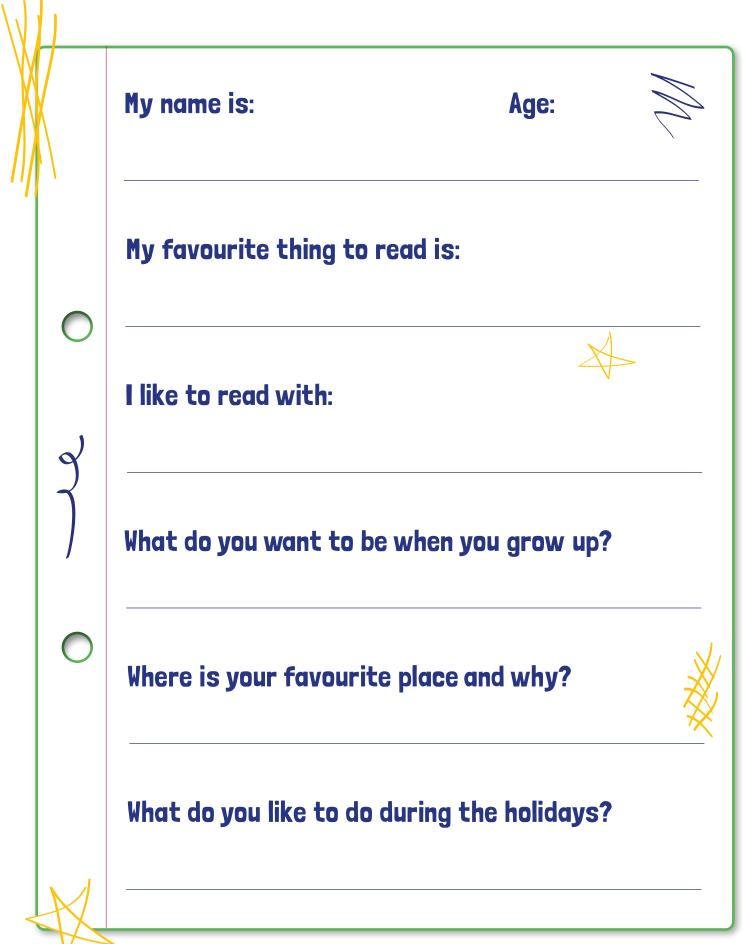
BOOKS HAT **ICE CREAM** PARK PICNIC READ

BEACHBALL

All about me







Family traditions

We all enjoy celebrations like birthdays, festivals and religious celebrations!

Chat to your family about your special family moments and traditions to fill in the boxes below.


Events and moments we celebrate:

The people we celebrate with:
Decorations we use at home: Special activities we do:
Special clothes I wear:
Draw a picture or stick photos here!

Make your own comic strip

Make up a funny story, drawing the characters to create your own comic strip below. You can write underneath the boxes to help tell the story and use speech bubbles to write in your character's jokes!

Comic strip title:



Write a newspaper article about your day

Newspaper name:

Catchy headline!

Drawing or photo

Continue your story...

Write your story...

Continue your story...

Report	by:	
Age:		





Invent your own recipe

Think of all your favourite foods – from fruit and veg to snacks and sweets. Now imagine how you could mix, blend, chop and cook them together to make a weird and wonderful new recipe!

Name your dish:	MM
Draw a picture of your dish here	
S S	
Ingredients	Method
 	·····
	:
- · · · · · · · · · · · · · · · · · · ·	

My book review bookmark

Fill in and colour the bookmark template below about a book you have read recently.


When you're finished, carefully cut out along the dotted line then fold in half on the line down the middle. Fold backwards (so your design is on the outside) and use a glue stick or tape to stick the inside together. Your bookmark is now ready for some fun summer reading!

Carefully cut out along the dotted line	This bookmark belongs to:	My favourite character was:	
	The last book I read was:		Draw a picture of your favourite character here!
	Where was the book set?		
	Describe the book in 3 words	My favourite moment was:	
	My star rating: ☆☆☆☆☆☆	······	
Colour in ho award the b		Fold down this line	

Our voices

Colour in the summer items below below then write in the name of the items in 3 different languages!

You could ask friends and family for help too – what languages do they know?



Explore **wordsforlife.org.uk** for lots more fun ideas, activities and advice to support your family's literacy!

Find out more

- fb.com/ReadOnNottm
- **readonnottingham.org.uk**
- nottingham@literacytrust.org.uk

onnecting ARTS COUNCIL ENGLAND

d charity no. 1116260 (England an

al Literacy Trust is a